

3.0mmx1.5mm SMD CHIP LED LAMP

Part Number: APL3015SGC-F01 Super Bright Green

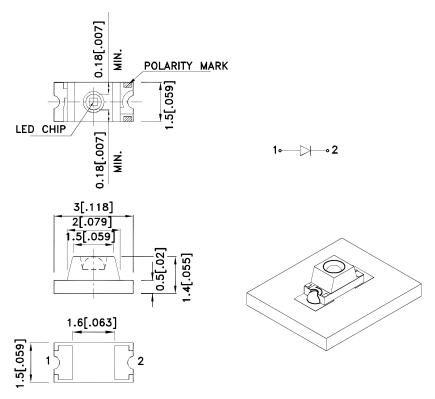
Features

- 3.0mmx1.5mm SMT LED, 1.4mm thickness.
- Low power consumption.
- Ideal for backlight and indicator.
- Various colors and lens types available.
- Package : 2000pcs / reel.
- Moisture sensitivity level : level 3.
- RoHS compliant.

Description

The Super Bright Green source color devices are made with Gallium Phosphide Green Light Emitting Diode.

Package Dimensions



Notes:

- 1. All dimensions are in millimeters (inches).
- 2. Tolerance is ±0.2(0.008") unless otherwise noted.
- 3. The specifications, characteristics and technical data described in the datasheet are subject to change without prior notice 4. The device has a single mounting surface. The device must be mounted according to the specifications.

SPEC NO: DSAE5924 APPROVED: WYNEC

REV NO: V.6 CHECKED: Allen Liu **DATE: SEP/18/2010** DRAWN: C.H.Han

PAGE: 1 OF 5

ERP: 1203001615



Selection Guide

Part No.	Dice	lv (mcd) [2] Dice Lens Type @ 20mA			Viewing Angle [1]
			Min.	Тур.	201/2
APL3015SGC-F01	Super Bright Green (GaP)	Water Clear	12	25	70°

- 1. 01/2 is the angle from optical centerline where the luminous intensity is 1/2 of the optical peak value.

 2. Luminous intensity/ luminous Flux: +/-15%.

Electrical / Optical Characteristics at TA=25°C

Symbol	Parameter	Device	Тур.	Max.	Units	Test Conditions
λpeak	Peak Wavelength	Super Bright Green	565		nm	IF=20mA
λD [1]	Dominant Wavelength	Super Bright Green	568		nm	I=20mA
Δλ1/2	Spectral Line Half-width	Super Bright Green	30		nm	I=20mA
С	Capacitance	Super Bright Green	15		pF	VF=0V;f=1MHz
VF [2]	Forward Voltage	Super Bright Green	2.2	2.5	V	I=20mA
lr	Reverse Current	Super Bright Green		10	uA	V _R =5V

- Notes: 1.Wavelength: +/-1nm. 2. Forward Voltage: +/-0.1V.

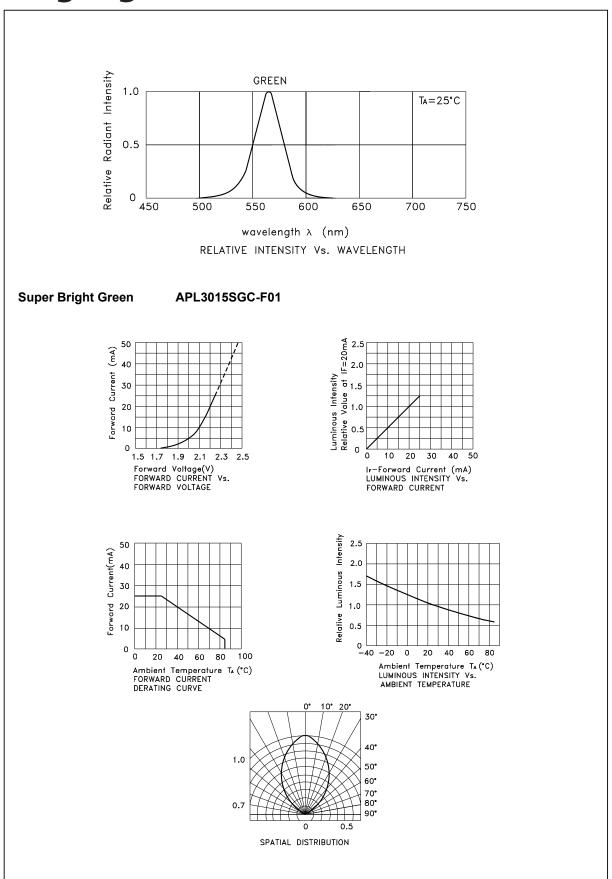
Absolute Maximum Ratings at TA=25°C

Parameter	Super Bright Green	Units	
Power dissipation	62.5	mW	
DC Forward Current	25	mA	
Peak Forward Current [1]	140	mA	
Reverse Voltage	5	V	
Operating Temperature	-40°C To +85°C		
Storage Temperature	-40°C To +85°C		

Note: 1. 1/10 Duty Cycle, 0.1ms Pulse Width.

DATE: SEP/18/2010 SPEC NO: DSAE5924 **REV NO: V.6** PAGE: 2 OF 5 APPROVED: WYNEC CHECKED: Allen Liu DRAWN: C.H.Han ERP: 1203001615

Kingbright



 SPEC NO: DSAE5924
 REV NO: V.6
 DATE: SEP/18/2010
 PAGE: 3 OF 5

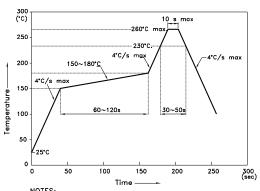
 APPROVED: WYNEC
 CHECKED: Allen Liu
 DRAWN: C.H.Han
 ERP: 1203001615

Kingbright

APL3015SGC-F01

Reflow soldering is recommended and the soldering profile is shown below. Other soldering methods are not recommended as they might cause damage to the product.

Reflow Soldering Profile For Lead-free SMT Process.



NOTES:

1.We recommend the reflow temperature 245°C(+/-5°C). The maximum soldering temperature should be limited to 260°C.

2.Don't cause stress to the epoxy resin while it is exposed to high temperature.

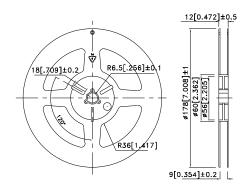
3.Number of reflow process shall be 2 times or less.

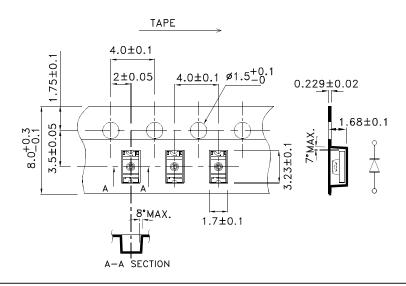
Recommended Soldering Pattern (Units: mm; Tolerance: ± 0.1)

4.4

Tape Dimensions (Units : mm)

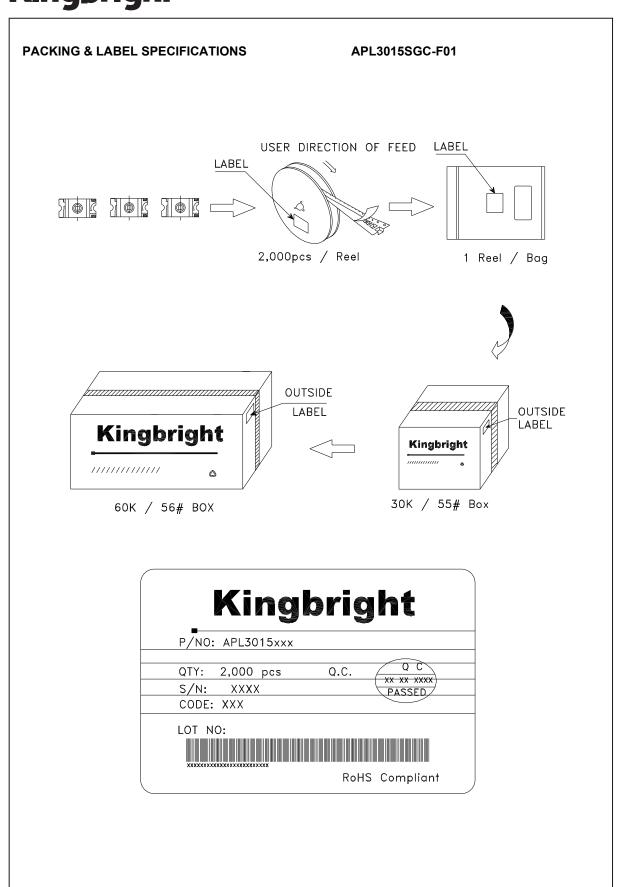
Reel Dimension





SPEC NO: DSAE5924 APPROVED: WYNEC REV NO: V.6 CHECKED: Allen Liu DATE: SEP/18/2010 DRAWN: C.H.Han PAGE: 4 OF 5 ERP: 1203001615

Kingbright



Downloaded from **Elcodis.com** electronic components distributor

SPEC NO: DSAE5924

APPROVED: WYNEC

REV NO: V.6

CHECKED: Allen Liu

DATE: SEP/18/2010 PAGE: 5 OF 5
DRAWN: C.H.Han ERP: 1203001615