
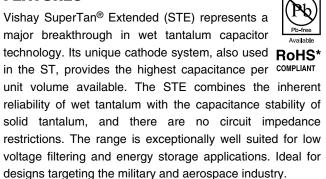


# SuperTan® Extended (STE) Capacitors Wet Tantalum with Hermetic Seal



### **FEATURES**



The SuperTan® Extended (STE) is housed in an all tantalum, hermetically sealed case and is manufactured to withstand high stress and hazardous environments.

- Terminations: Standard tin/lead (Sn/Pb) 100 % tin available terminations
- Compliant to RoHS directive 2002/95/EC

## PERFORMANCE CHARACTERISTICS

**Operating Temperature:** - 55 °C to + 85 °C (to + 125 °C with voltage derating)

**Capacitance Tolerance:** At 120 Hz, +25 °C.  $\pm 20$  % standard.  $\pm 10$  % available as special.

**DC Leakage Current (DCL Max.):** At + 25 °C and above: Leakage current shall not exceed the values listed in the Standard Ratings Tables.

**Life Test:** Capacitors are capable of withstanding a 2000 h life test at a temperature of + 85  $^{\circ}$ C at the applicable rated DC working voltage.

ORDERING INFORMATION										
STE	6000	16	T4	M	<u></u>	E3				
TYPE	CAPACITANCE μF	DC VOLTAGE RATING AT + 85 °C	CASE SIZE	CAPACITANCE TOLERANCE     M = ± 20 %   K = ± 10 %	INSULATING SLEEVE	RoHS COMPLIANT  E3 = 100 % tin termination (RoHS compliant) Blank = SnPb termination (standard design)				

#### Note

Packaging: The use of formed plastic trays for packaging this type of axial lead component is standard. Tape and reel is not recommended due to the unit weight.

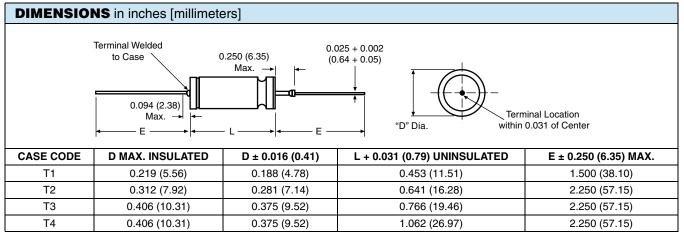
Document Number: 43009 Revision: 21-Dec-09

<sup>\*</sup> Pb containing terminations are not RoHS compliant, exemptions may apply

## Vishay Sprague

## SuperTan® Extended (STE) Capacitors Wet Tantalum with Hermetic Seal





#### Notes

• Material at egress is tantalum

• Insulation sleeving will lap over the ends of the capacitor case

• Tinned nickel leads, solderable and weldable

Approx. Weight T1: 2.3 g, T2: 5.7 g T3: 9.4 g, T4: 14.8 g

STAI	NDARD R	RATIN	GS									
CAP. (μF)	VOLTAGE	CASE CODE	PART NUMBER	MAX. ESR AT + 25 °C 120 Hz (Ω)	TYP. ESR AT + 25 °C 1 kHz (Ω)	MAX. DCL AT		MAX. CAPACITANCE CHANGE AT			MAX. IMP. AT	AC RIPPLE 85 °C
						+ 25 °C (μΑ)	+ 85 °C/ + 125 °C (μΑ)	- 55 °C, (%)	+ 85 °C (%)	+ 125 °C (%)	120 Hz (Ω)	40 kHz mA RMS
				10	WVDC at	+ 85 °C.						
4700	10	T3	STE4700-10T3MI	0.35	0.20	16	100	- 80	+ 10	+ 20	3.5	4000
10 000	10	T4	STE10000-10T4MI	0.25	0.100	25	150	- 85	+ 20	+ 35	3.0	5000
			16	WVDC at	+ 85 °C	11 WVD	C at + 125	°C				
3300	16	T3	STE3300-16T3MI	0.35	0.20	16	100	- 80	+ 10	+ 15	3.5	4000
6000	16	T4	STE6000-16T4MI	0.3	0.15	25	150	- 80	+ 15	+ 20	3.0	4500
			25 \	NVDC at -	+ 85 °C 1	5 WVDC	at + 125 °	C				
4000	25	T4	STE4000-25T4MI	0.35	0.15	25	125	- 80	+ 15	+ 20	5.0	4250
			30 \	NVDC at -	+ 85 °C 2	0 WVDC	at + 125 °	C				
3300	30	T4	Preliminary value, contact marketing									
			35 \	NVDC at	+ 85 °C 2	2 WVDC	at + 125 °	С				
2800	35	T4			Preli	minary v	alue, cont	act marke	eting			
			50 \	WVDC at -	+ 85 °C 3	0 WVDC	at + 125 °	С				
1500	50	T4	STE1500-50T4MI	0.45	0.23	15	110	- 70	+ 20	+ 20	6.0	3500
			60	WVDC at	+ 85 °C	40 WVD	C at + 125	°C				
1000	60	T4	STE1000-60T4MI	0.5	0.30	20	120	- 40	+ 10	+ 15	5.5	3500
			75 \	WVDC at -	+ 85 °C 5	0 WVDC	at + 125 °	С				
180	75	T2	STE180-75T2MI	1.50	0.50	5	25	- 35	15	+ 20	30	2000
470	75	T3	STE470-75T3MI	0.6	0.33	25	100	- 45	+ 10	+ 25	10	3000
750	75	T4	STE750-75T4MI	0.5	0.40	20	120	- 35	+ 10	+ 15	6.5	3500
			100	WVDC at	+ 85 °C	. 65 WVD	C at + 125	5 °C				
400	100	T4	STE400-100T4MI	0.70	0.40	10	120	- 40	+ 6	+ 12	15	3000
			125	WVDC at	+ 85 °C	85 WVDC	at + 125	°C				
270	125	T4	Preliminary value, contact marketing									

www.vishay.com 26

For technical questions, contact: tantalum@vishay.com

Revision: 21-Dec-09

Document Number: 43009

# **Legal Disclaimer Notice**



Vishay

## **Disclaimer**

ALL PRODUCT, PRODUCT SPECIFICATIONS AND DATA ARE SUBJECT TO CHANGE WITHOUT NOTICE TO IMPROVE RELIABILITY, FUNCTION OR DESIGN OR OTHERWISE.

Vishay Intertechnology, Inc., its affiliates, agents, and employees, and all persons acting on its or their behalf (collectively, "Vishay"), disclaim any and all liability for any errors, inaccuracies or incompleteness contained in any datasheet or in any other disclosure relating to any product.

Vishay makes no warranty, representation or guarantee regarding the suitability of the products for any particular purpose or the continuing production of any product. To the maximum extent permitted by applicable law, Vishay disclaims (i) any and all liability arising out of the application or use of any product, (ii) any and all liability, including without limitation special, consequential or incidental damages, and (iii) any and all implied warranties, including warranties of fitness for particular purpose, non-infringement and merchantability.

Statements regarding the suitability of products for certain types of applications are based on Vishay's knowledge of typical requirements that are often placed on Vishay products in generic applications. Such statements are not binding statements about the suitability of products for a particular application. It is the customer's responsibility to validate that a particular product with the properties described in the product specification is suitable for use in a particular application. Parameters provided in datasheets and/or specifications may vary in different applications and performance may vary over time. All operating parameters, including typical parameters, must be validated for each customer application by the customer's technical experts. Product specifications do not expand or otherwise modify Vishay's terms and conditions of purchase, including but not limited to the warranty expressed therein.

Except as expressly indicated in writing, Vishay products are not designed for use in medical, life-saving, or life-sustaining applications or for any other application in which the failure of the Vishay product could result in personal injury or death. Customers using or selling Vishay products not expressly indicated for use in such applications do so at their own risk and agree to fully indemnify and hold Vishay and its distributors harmless from and against any and all claims, liabilities, expenses and damages arising or resulting in connection with such use or sale, including attorneys fees, even if such claim alleges that Vishay or its distributor was negligent regarding the design or manufacture of the part. Please contact authorized Vishay personnel to obtain written terms and conditions regarding products designed for such applications.

No license, express or implied, by estoppel or otherwise, to any intellectual property rights is granted by this document or by any conduct of Vishay. Product names and markings noted herein may be trademarks of their respective owners.

Document Number: 91000 www.vishay.com
Revision: 11-Mar-11 1